


100 kHz Repetition Rate NanoSpeedTM **Switch Driver**

(Protected by U.S. patent 7,403,677B1 and pending patents)

Product Description

The NS high repetition switch driver provides driving signals for the NS series solid state switches. The push-pull output design ensures fast switching time for both rising and falling edges, and it is especially suitable for driving capacitive switch loads.

The standard driver controls one individual switch. Drivers that control multiple switches also are available, please call Sales at (781) 935-1200.



Performance Specifications

Specs	Min	Typical	Max	Unit					
Rise Time (Tr) ^[1]		85	100	ns					
Fall Time (Tf) ^[2]		85	100	ns					
Switch Speed (Rise) (Sr) [3]		315	350	ns					
Switch Speed (Fall) (Sf) [4]		315	350	ns					
Repetition Rate	DC		100	kHz					
Pulse Width	1.0			us					
Control Input (TTL pulse)	0		5	V					
Power Consumption			5	W					
Power Current	0.08		0.4	Α					
Power Supply		12		V					
Operating Temperature	-5		70	°C					
Storage Temperature	-40		80	° C					
Electrical Connector		SMA							
Board Size	3.	3.5(L)x1.25(W) Inch							

Note:

- [1]: Optic Intensity Change from 10% to 90% intuits;
- [2]: Optic Intensity Change from 90% to 10% intuits;
- [3]: Switch Speed (Rise): Duration from begin of electronic signal to end of optic intensity change;
- [4]: Switch Speed (Fall): Duration from begin of electronic signal to end of optic intensity change.

Features

- High speed
- High repetition
- High output voltage
- Wide input voltage range
- TTL/CMOS control
- Push-Pull output design
- Low power consumption
- Compact and low cost

Applications

- Optical Switch
- EO device driver

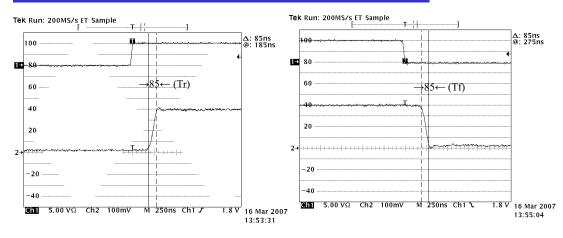
Revision: 01-09-2017

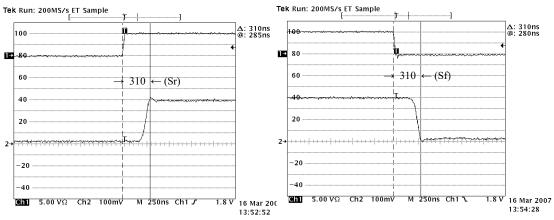
15 Presidential Way, Woburn, MA 01801 Tel: (781) 935-1200 Fax: (781) 935-2040



100 kHz Repetition Rate NanoSpeedTM Switch Driver

Response Measurement





Ordering Information

SWDR-	1		2	6	1	1	1	1
	Switch Type	Function	Latching or not	Repeat rate	Footprint	# of Switch	Control Mode	DC supply
		1x1 = 1a 1x2 = 2a 2x1 = 2b 2x2 = 22 1x4 = 4a 4x1 = 4b 1x12 = 12 1xM = M (M > 9) Special=00		5kHz = 5 100kHz = 6 500kHz = 9 Special = 0		2 switches=2 3 switches=3 N switches=N	TTL=1 USB = 2 RS232 = 3 TTL & USB = 4 RS232 & USB = 5 Special=0	12VDC =1 5VDC ^[1] =2 Special =0

[1]: 5V DC supply may not be available for certain switch. Please have a consultant with sale's manager.